Projections of future retirement income security

A project of the EBRI Education and Research Fund and the Milbank Memorial Fund

December 2003

Primary Analysts:

Jack L. VanDerhei, Temple University, EBRI Fellow

Craig Copeland, Senior Research Associate, Employee Benefit
Research Institute

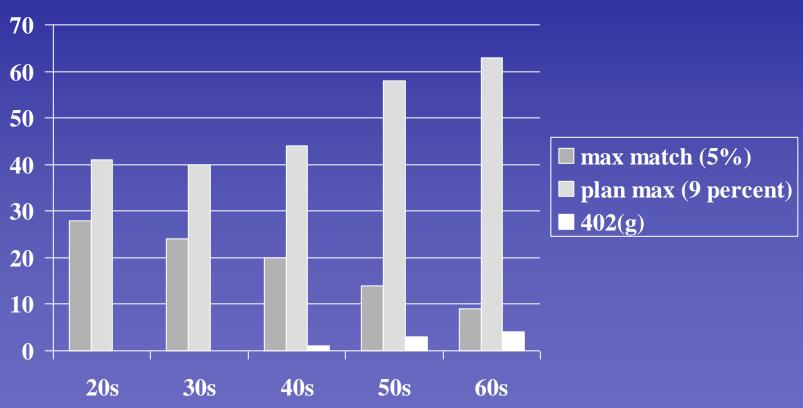


Modeling innovations in the EBRI/ERF Retirement Security Projection Model

- o Pension plan parameters coded from a time series of several hundred plans
- o 401(k) asset allocation and contribution behavior based on individual administrative records
 - more than 10 million employees in 30,000 plans
- Housing equity modeled under three scenarios
- Stochastic modeling of nursing facility care and home based health care



Employee contribution rates by age: Company A







Predicted Employee Contributions for Selected Persons and Plans





Source: VanDerhei and Copeland, "A behavioral model for predicting employee contributions to 401(k) plans." North American Actuarial Journal (First Ouarter, 2001)

Retirement income

- Limited to income produced by
 - Public and private retirement plans (including IRAs)
 - Social Security
 - Housing equity
- Assumes retirement income commences at Social Security normal retirement age
 - Purposely conservative with respect to reported deficits



Retirement "adequacy"

- Year-by-year comparison of
 - Deterministic and simulated retirement expenditures vs.
 - retirement income (for most defined benefit plans and Social Security) and
 - account balances that may be spent as desired (defined contribution and cash balance plans and IRAs)



Retirement Expense Assumptions

- o decomposed total expenditures for retirees into
 - those that are deterministic
 - food, apparel and services, transportation, entertainment, reading and education, housing, and basic health expenditures
 - those that are stochastic
 - home health care and nursing home care
- o performed annual simulations on U.S. families with a retiree to determine if each retiree would:
 - require home health care,
 - enter a nursing home,
 - die, or
 - continue to survive without incurring any of these stochastic health costs.



Model output: simulated expenditure analysis

- o modeled the health expenditures covered by Medicaid based on the federal Supplemental Security Income program resource and income standards
- o computed the annual differential, if any, between the total expenses (less those covered by Medicaid) and the retirement income.
- o If total net expenses are simulated to exceed the total retirement income for a year
 - the households are assumed to spend down their individual account balances until the point at which they are exhausted.
- o The present value of the annual deficits are then accumulated for each observation



Housing equity assumptions

- o Three different scenarios were modeled
 - Housing equity never liquidated
 - Housing equity annuitized at retirement
 - Housing equity is not liquidated until "needed" and then the residual value is not annuitized



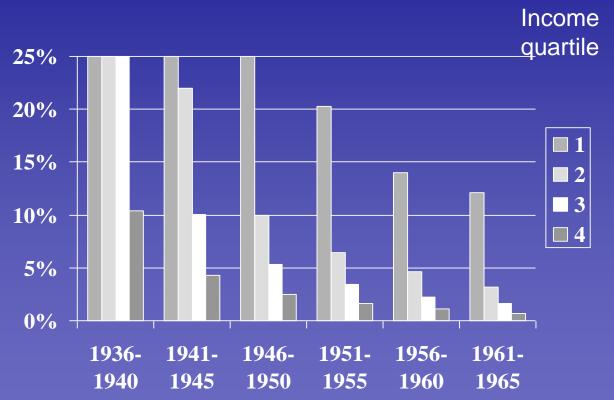
Individual savings shortfalls for meeting basic expenses

- Definition of basic expenses
 - basic living expenses and any expense associated with an episode of care in a nursing home or from a home health care provider
- o Next two slides shows results by:
 - Birth cohort
 - Income quartile
 - ◆ Function of all future years of work, not just current year or year prior to retirement
- o We assume individuals want a better than 50/50 chance of having "sufficient" retirement income to cover basic expenses
 - Model both a 75 and 90 percent confidence level



Median Percentage of Compensation That Must Be Saved Each Year Until Retirement For a 75% Confidence Level For Funds To Cover Basic Expenses* When Combined With Simulated Retirement Wealth by Birth Cohort and Income Quartile

(Limited to 25%; assumes current Social Security and housing equity is never liquidated)

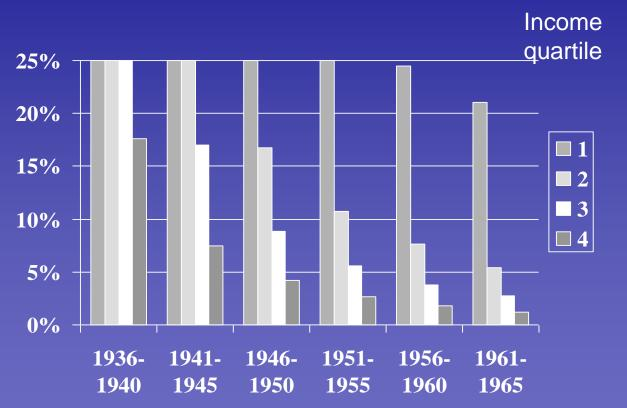




* Basic expenses = basic living expenses and any expense associated with an episode of care in a nursing home or from a home health care provider Source: EBRI-ERF Retirement Security Projection Model.

Median Percentage of Compensation That Must Be Saved Each Year Until Retirement For a 90% Confidence Level For Funds To Cover Basic Expenses* When Combined With Simulated Retirement Wealth by Birth Cohort and Income Quartile

(Limited to 25%; assumes current Social Security and housing equity is never liquidated)





* Basic expenses = basic living expenses and any expense associated with an episode of care in a nursing home or from a home health care provider Source: EBRI-ERF Retirement Security Projection Model.

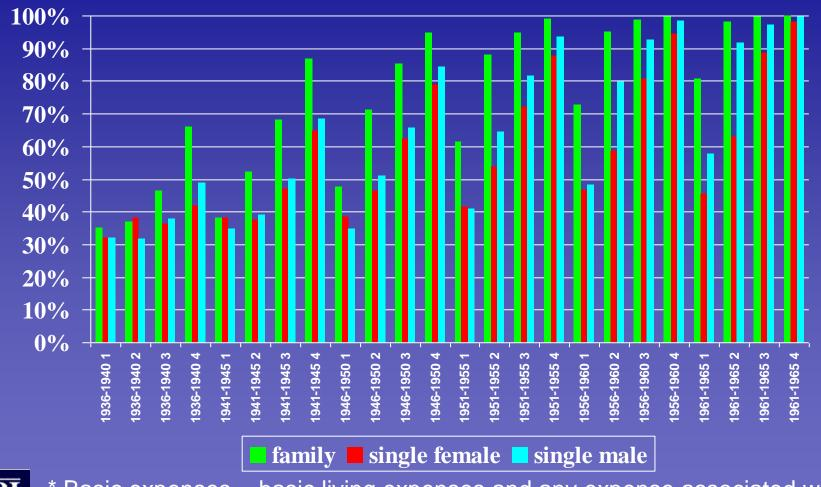
Would an additional 5% of compensation be sufficient for most preretirees to have "sufficient" funds to cover basic expenses*?

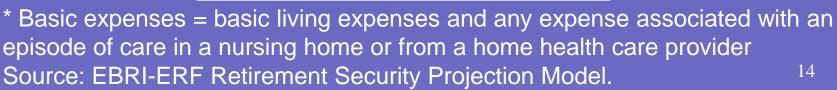
- o Previous two slides only showed the medians for the various groups
- o Also showed results as a function of just age and income
 - See figures 2 and 3 in Issue Brief for results that include a breakout by gender/family status at retirement
- o Next slide shows the percentage of simulated life-paths in each cohort that would have "sufficient" retirement income if they saved 5 percent of compensation each year until retirement
 - This is in addition to any retirement income/wealth simulated in the mode



* Basic expenses = basic living expenses and any expense associated with an episode of care in a nursing home or from a home health care provider

Percentage of Retirees Estimated to Have Sufficient Retirement **Income/Wealth to cover Basic Expenses* by Saving 5% of Compensation** Each Year From 2003 Until Retirement (Figure 20, page 24) (assumes current Social Security benefits)







14

Aggregate Results



Simulated nominal annual deficits for population age 65 and over after Medicaid reimbursements by housing equity scenario

(Assuming status quo for Social Security benefits and that current retirees are similar to the oldest cohort of current workers)

