# Confessions of A Value-Based Purchasing Junkie

### **EBRI-ERF Policy Forum**

Steve Wetzell

Executive Vice President, Health Care Initiatives

Health Care Policy Roundtable

### Confession #1



I have been accused of being skeptical because I am

### One Man's Personal History

1989: The Great Red Wing Picket Incident

1993 – 1999: Rebellion of the Minnesota Purchasers

2000 – 2002: Attack of the Frogs

2003 – 2005: Strange bedfellows

2006 to Present: Talkin' about my generation

3

### Mom Was Always Right

"I still don't understand what you do for a living, but whatever it is, you are overpaid."

Source: Family Thanksgiving table discussion, 1995

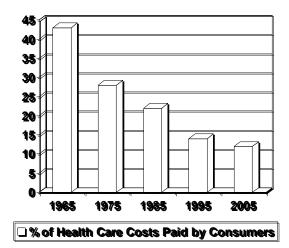
### Does ANYONE Here Know:

How cost effective your doctor or hospital is compared to their competitors?

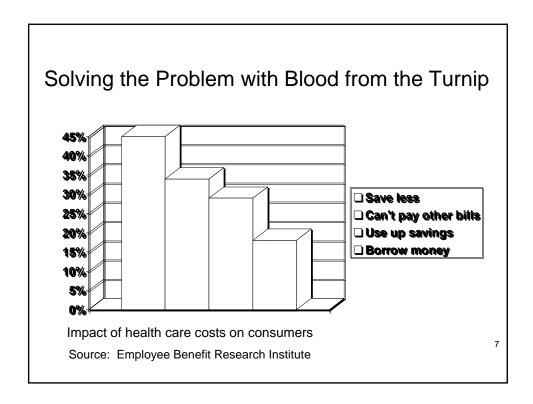
Where you would take your sister-in-law to give her the best chance to beat stage 3 ovarian cancer?

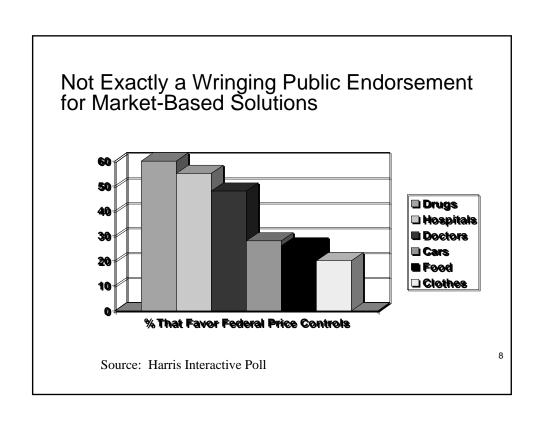
5

### How's This for Engaging Consumers?



Source: Office of the Actuary, Centers for Medicare and Medicaid Services





# If CDHPs are the Solution, We Have a Long Way to Go

Only 16% of all firms are very interested in offering high performance networks if employees have to change doctors

As of 2007, 13% of all workers are in CDHP and HDHP plans

9

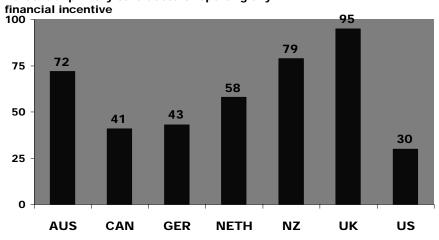
## A Report Card that Every Kid Would Hate to Bring Home

Measure Type	Hospital NQF Endorsed Measures	Physician NQF Endorsed Measures	
Safety	<b>VVV</b>		
Timeliness	√√	√	
Effectiveness	٧٧	V	
Cost-efficiency	Ø	Ø	
Equity	V	V	
Patient Centeredness	777	<b>NN</b>	

Source: Consumer Purchaser Disclosure Project

### Pay for Performance Advances at a Glacial Pace

Percent of primary care doctors reporting any



Source: 2006 Commonwealth Fund International Health Policy Survey of Primary Care Physicians.

11

#### Fiddling While Rome Burns: Growth in Federal Entitlement Obligations



	2000	2007	% Increase
Future Social Security	3.8	6.8	178%
Future Medicare Part A	2.7	12.3	455%
Future Medicare Part B	6.5	13.4	206%
Future Medicare Part D		8.4	
TOTAL	\$13.0	\$40.8	213%

Source: GAO; dollars are in trillions

### Can Consumerism Fix This?

Total federal exposure: \$52.7 trillion

Total household net worth: \$58.6 trillion

Burden to net worth ratio: 90%

Per capita burden

Per person \$175,000
 Per full time worker \$410,000
 Per household \$455,000

Median household income \$48,201

Source: GAO

13

### View From the C-Suite

81% System cannot be sustained

47% Employment based coverage

should be strengthened and

sustained

13% Will provide health benefits in the

same way in 2012

Source: HR Policy Association CHRO survey

So What Can We Do?

15

# Employers and Plans Should Keep Pushing, but We Need to Recognize Our Limitations



## Washington Must Act

Medicare and Medicaid payment reform National standards with ERISA protection Mandatory transparency HIT

Technology assessment with some teeth Responsible consumer engagement through education and benefit design

And everyone needs to turn off the TV and eat a few less cookies...



